ACTIVE & SAFE ROUTES TO SCHOOL

Active School Travel Safety Education

Presented by

Name Title Organization







What is Active Transportation?









Why?













Walking Safety Tips

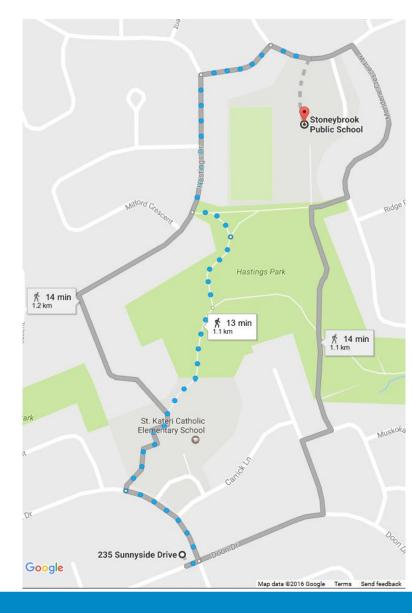


Hello my name is

Name:

Phone number:

Address:



STOP!

SCF

LOOK!





LISTEN!






Be Seen



Be Seen





What gets in the way of STOP, LOOK, and LISTEN?







Crossing the Street









Crossing the Street



Crossing Safety Tips

| | DO | DO NOT |
|--------|--|---|
| STOP | Stop at curb or edge of street | Run into the street |
| LOOK | Look for gap in traffic | Cross at a curve or hill or between parked cars |
| LISTEN | Listen for oncoming cars you can't see | Wear headphones |

Where should you look?

Mid-block



Look left, right, left

Intersection



Look left, right, in front, behind



Crossing Safely at Traffic Lights





Crossing Safely at a PedestrianCrossover (PXO)





Walking in any Weather









Helmet Safety

- Wear it right
- Do not wear a hat or pony tail underneath
- Do not use stickers
- Replace if: in a crash, cracked, falling apart, it is 5 years old or does not fit

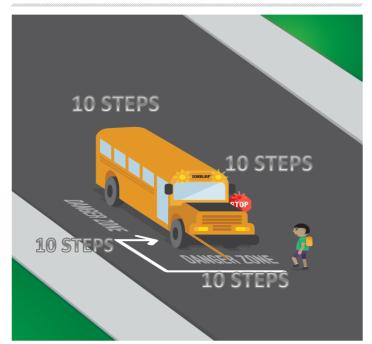




School Bus Safety, Danger Zone

K-3 LESSON 3: PASSENGER PERFORMANCE

Bus Safety









When you Get Off the Bus...

- 1. Take 10 steps out of danger zone
- 2. Look at driver for signal
- 3. Go to almost the middle of the street, stop look listen
- 4. Look left right left, cross
- 5. If horn, go back and start over





REVIEW





QUIZ

Pedestrian Safer Journey



Congratulations!



Questions?

Contact

Emily Van Kesteren, RN, BScN, MA
ASRTS Co-Chair
Public Health Nurse
Middlesex-London Health Unit

